# AOSIF SME Series Product introduction





# Model ASM2200 Generator set 2000KVA/1600KW





# **General Performance Data**

Prime Power	2000KVA/1600KW	Engine	Brand	SME
Stand by Power	2200KVA/1760KW		Model	S16R-PTAA2-C
Frequency/Speed	50Hz/1500rpm	Control module	Deepse	ea 6120
Rated Power Factor(cos $\phi$ )	0.8	Rated Current	288	37A
Standard Voltage	230V/400V	Capacity of Breaker	320	00A
Phases	3	Starting Voltage	DC	24V


#### **Fuel consumption**

Rated output	Fuel consumption rate		
100%Standby	217/KW.h	483.8L/h	
100%Prime	217/KW.h	429.9L/h	
75%Prime	220/KW.h	326.9L/h	
50%Prime	231/KW.h	228.8L/h	
25%Prime	245/KW.h	120.3L/h	

Standards followed		
ISO9001	ISO14001	
ISO8528	ISO12100	
ISO13849	EN12601	
GB12786	GB/T2820	
IEC60034	IEC60204	
CE	RETIE	

## **Dimensions and Weights**

Туре	Open	Silent
Length(mm)	6000	7200
Width(mm)	2210	2430
Height(mm)	2550	2800
Weight(kg)	12600	16200
Base fuel tank volume (L)	N/A	N/A





# **Engine specification**

Basic parameter	
Manufacturer	shanghai Mitsubishi
Model	S16R-PTAA2-C
No. of cylinder	16
Туре	4 cycle, 60°Vee
Prime Power	1684kw /2258HP
Standby Power	1895kw /2541HP
Induction system	Turbo-Charged, Air to Air Cooled
Governor	Electrical
Bore x Stroke	170x180mm
Displacement	65.37L
Compression ratio	14.0:1
Oil Capacity(Total)	230L
Coolant Capacity(Engine only)	170L
Cranking Motor Voltage	DC24V
Fuel System	
Type Injection system	Mitsubishi PS6 Type × 2
Min. Allowable flow of fuel to fuel pump	483.8L
Lubrication system	
Oil Pressure	
Idle speed	200-300kPa
Rated speed	490-640kPa
Max. allowable oil temperature	121°C
Oil Pan capacity - Low/High	140 /200L
Total system capacity	230L

#### Air induction system

Maximum allowable intake air restriction	
with clean filter element	4kPa
with dirty filter element	6.3kPa
Intake Air alarm temperature	82℃
Exhaust system	
Max. allowable back pressure	6kPa
Standard exhaust pipe diameter	280mm

Cooling system	
Coolant capacity	
Engine only	170L
Total system	326L
With heat exchanger	156L
Standard thermostat(modulating) range	71-85℃
Max. coolant temerature	98 °C
Max. allowable top tank temerature for stand by/prime power	104/100 ℃

#### **Electric system**

Min. recommended battery capacity (24V)

10°C(50°F) & above- 0°F CCA	300A
0°C(32°F) to 10°C(50°F)- 0°F CCA	300A
18°C(0°F) to 0°C(32°F)- 0°F CCA	600A
Max. allowable resistance of Starting circuit	0.0015ohm
Starter(heave,Anode)	DC24V
Battery recharge system, negative ground	35ampere

Alternator specific	cation		
Phases	3	Coating	Vacuum impregnation
Poles	4	Insulation class	Н
Power factor(cosφ)	0.8	Protection	IP23
Winding connection	Star	Excitation system	Self-excited
Winding pitch	2/3	Bearing	Single Bearing
Voltage regulator type	AVR	Coupling	Flexible disc



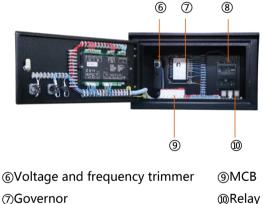
## **Control system Introduction**

# Deepsea 6120 Auto start & auto mains failure control panel

**Deepsea 6120** is an auto mains failure controller for single generator, it can monitor and protect the generator working all the time. it has a LCD display which clearly shows the status of the engine. this controller include seven inputs and six outputs. This controller can also be programmed using the front panel or by using DSE configuration Suite PC software



①Emergency stop button
②Power switch
③Power indicator
④Operation buttons
⑤LCD display



#### Main features:

- Multi language display
- Mains failure self starting
- The running time of the engine can be recorded to facilitate the maintenance and repair of the unit
- User-friendly set-up and button layout
- LCD display can display multiple parameters at the same time
- Support EFI engine
- IP65 rating (with optional gasket)
- PC and front panel configuration
- 100 event records
- Data recording and trend analysis

#### **Key Features:**

- Auto start/stop, load transfer and alarming of generator
- Remote start on or off load
- With hierarchical loading function
- Multiple start/stop cycles can be preset
- 3 phase generator and mains voltage monitoring.
- Generator/load power detection(kW, kVA, kVAr PF)
- Overload protection (kW)
- Load current monitoring and protection
- Engine speed protection
- Engine pre-heat
- Engine start idle & stop idle
- Battery voltage monitoring
- Start under the low battery
- 4 active outputs
- 4 digital inputs and 3 analogue inputs.
- 6 Custom digital input
- 6 outputs(4 configurable on magnetic pick-up, 6 configurable on Canbus version)
- DSE2130,DSE2157,DSE2548 expansion module can be connected
- Support 0-10V or 4-20mA oil pressure sensor

#### **Protection:**

- Two sets of protection parameters can be preset
- Normal alarm, electrical trip and shutdown alarm can be set to effectively monitor the engine speed,oil pressure, water temperature and oil level, as well as the frequency, voltage, current and power of the alternator, for complete engine/alternator protection
- Low Oil Pressure
- High water Temperature
- High voltage and low voltage
- Overspeed
- Emergency stop
- Fail to start



#### **AOSIF Soundproof Canopy Introduction:**

#### Standard Type :

- The arc angle structure makes the appearance beautiful and not easy to bump
- High quality coating powder, chemical surface treatment & 100-120um coating thickness greatly improving the anticorrosion and anti rust level
- Stainless steel hinge & door lock are beautiful and anti-rust
- 2.0mm cold rolled plate used makes the body more solid
- The bottom forklift and loading port design enables easy loading and unloading
- The drainage outlets are all connected to the outside for easy operation
  - Imitated container type :
- The shell is made of 3.0mm hot rolled steel plate so as to withstand the lifting capacity of 15-ton without deformation
- The switch cabinet and control panel are respectively set on both sides of the shell for easy maintenance & operation
- The shell looks similar to standard container, and can be loaded into 40HQ container for transportation, which is convenient for shipping
- The lifting eye holes are designed on the top same as the standard container for easy handling
- High density foam used inside effectively reduces noise
- The built-in base fuel tank with fuel filler set on the shell facilitates refueling
- Double emergency stop button set on different surfaces enables quick response to operation requirements

- The sufficient air in & out design ensure long-term and stable operation of the unit
- Isolation net is designed for air inlet, exhaust outlet and muffler outlet to prevent objects from entering the unit
- High density foam used inside effectively reduces noise
- Ceiling Lighting is equipped for easy operation
- The built-in base fuel tank with fuel filler set on the shell facilitates refueling
- Models above medium power range are designed with top hoisting mechanism to facilitate transportation of the unit.
- The shell base is independent from the unit with 3mm thick checkered steel plate floor, which is beautiful & antiskid, and is convenient for overhaul & maintenance of the unit
- The door handle, lock and hinge are all made of stainless steel to avoid rusting
- The air out louver made of the mesh plate with podwer coating and pasted with high-density glass fiber is beautiful and not easy to rust, and can further reduce the noise
- Isolation net is designed for air inlet, exhaust outlet and muffler outlet to prevent objects from entering the unit
- The sufficient air in & out design ensure long-term and stable operation of the unit
- The drainage outlets are all connected to the outside for easy operation
- Ceiling Lighting is equipped for easy operation

#### Standard container type :

- Can be shipped on board directly during transportation
- The mesh plate with podwer coating and inner pasted with high-density glass fiber is installed inside the shell, which is beautiful and anti-rust, and can further reduce the noise
- 3mm thick checkered steel plate floor is beautiful & antiskid, and is convenient for overhaul & maintenance of the unit
- Double emergency stop button set on different surfaces enables quick response to operation requirements
- The independent daily fuel tank can be designed to put inside to meet requirements of continuous operation
- The fuel filler is set on the shell to facilitate refueling

- The switch cabinet and control panel are respectively set on both sides of the shell for easy maintenance & operation
- The air in & out louver made of the mesh plate with podwer coating and pasted with high-density glass fiber is beautiful and not easy to rust, and can further reduce the noise
- Isolation net is designed for air inlet, exhaust outlet and muffler outlet to prevent objects from entering the unit
- The sufficient air in & out design ensure long-term and stable operation of the unit
- The drainage outlets are all connected to the outside for easy operation
- Ceiling Lighting is equipped for easy operation






# **Decomposition diagram introduction of AOSIF Typical Canopy**



#### Standard supply scope:



- 1) Engine
- 2 AC Alternator
- ③ Cooling Radiator
- ④ Auto Start Control Panel
- 5 Main Ciruit Breaker
- 6 Built in Shock Pad
- ⑦ High Strength Frame
- ⑧ Exhaust silencer
- 9 Bellow
- ③ Starting battery

#### **Optional supply scope:**

Genset	Engine	Alternator	Control system
<ul> <li>Tool box</li> <li>Base fuel tank</li> <li>External daily fuel tank</li> <li>Trailer</li> </ul>	<ul> <li>Fuel heater</li> <li>Fuel and water separator</li> </ul>	<ul> <li>Temp. detector for winding and bearing</li> <li>PMG</li> <li>Antirust, mildew and salt fog treatment</li> <li>Anti condensation heater</li> </ul>	<ul> <li>ATS</li> <li>Synchronization System</li> <li>Adjustable earth relay</li> </ul>
Breaker	Fuel system	Lub-oil system	Cooling system
• ABB • Schneider	<ul> <li>Low fuel level alarm</li> <li>Auto Fuel Pump</li> <li>T Vlave</li> </ul>	<ul><li>Lub oil heater</li><li>Tempsensor</li><li>Oil drain Pump</li></ul>	• Elec.coolant Heater



# **Our Promises**

- AOSIF Engineering provides a full line of brand new and high quality products.
- Each unit passes strictly loading test in factory before shipment.
- Quality Warranty is provided strictly in accordance with warranty terms.
- Three level service guarantee: Aosif dealers, Service outlets of engine/alternator manufacturers, Aosif service team.



#### XIAMEN AOSIF ENGINEERING LTD.

Marketing Center: Unit 1001,No.1 of Cheng Yi North Street,Software Park Phase III ,Xiamen ,China; Factory: No.1088 Tangbian, Changtai Economic Development Zone, Zhangzhou,Fujian,China. Website: www.aosif.com









# You may get more information from our official account. Specifications are subject to change without notice.